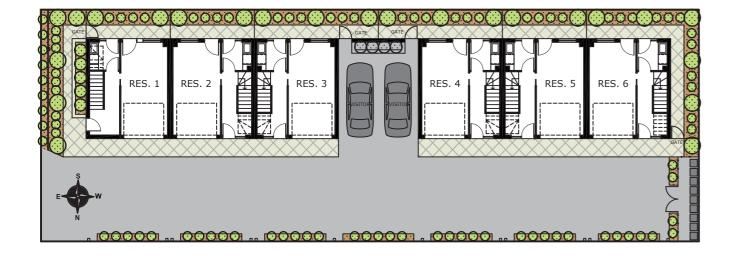
SITE PLAN



THESE STYLISH TOWNHOUSES COME FULLY APPOINTED

- North facing to capture sunshine and light
- Large balcony for fabulous entertaining with aluminium • privacy screening
- Private rear courtyard •
- Lock up garage •
- Visitor parking spaces •
- Under stair storage on ground floor •
- Ducted reverse cycle heating and cooling with zone control •
- LED downlights throughout •
- Insulation to all external and internal walls •
- Quality carpet to stairs •
- Timber floating floorboards throughout •
- Spacious 2700 ceilings (first floor living) •

- Two generous bedrooms with built in robes
- Mirrored doors to bedroom robe .
- Retreat / Study / TV area
- ٠ 2.5 bathrooms
- . Floor to ceiling tiling in ensuite and bathroom
- Semi frameless glass shower screens •
- Bathtub in main bathroom .
- Vitreous china toilet bowl, cistern and hand basins .
- Full height pantry •
- Bosch stainless steel appliances including dishwasher Quality fixtures and fittings throughout including stone . bench tops in kitchen and vanities



Ph: 1300 LEIPZIG (534 794)



Tom Natsias ⊤ 0411 550 036 E jeff@leipzig.com.au E tom@leipzig.com.au



Alex Goodwin T 0414 577 479 E alex@leipzig.com.au



www.162churchill.com.au

Jeff Goodwin

⊤ 0412 320 479

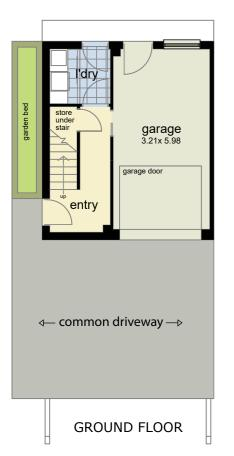
LOCHURCHILLRD PROSPECT

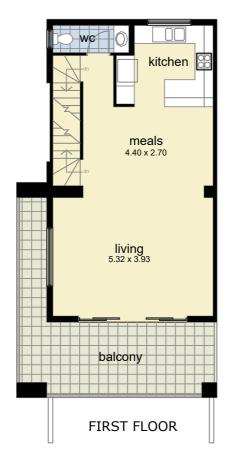
LIVE THE LIFESTYLE, LOVE THE LOCATION





FLOOR PLAN - RESIDENCE 1









LIVE THE LIFESTYLE

RESIDENCE 1

LOVE THE LOCATION

